User Guide

Welcome to the Cloud API Automation Testing Platform! This one-stop service allows users to effortlessly conduct functional, performance, and security tests on their APIs. By simply providing a JSON or CSV file, users can execute tests with one click and receive detailed reports via email.

Table of Contents

- 1. Introduction
- 2. Getting Started
- 3. Features
- 4. Step-by-Step Instructions
- 5. Troubleshooting
- 6. FAQs
- 7. Support
- 8. Conclusion

1. Getting Started

Prepare

- Navigate to [http://www.cloudtestify.jp/front/trial/trialpage.html]
- Ensure that your JSON or CSV files are ready for upload..

2. Features

- One-Click Execution: Run tests with a single click.
- **Comprehensive Reports:** Generate functional, performance, and security test reports.
- Email Notifications: Receive reports directly in your inbox.

3. Step-by-Step Instructions

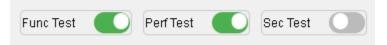
Executing Tests

- 1. Upload Your File:
 - Click on the "Upload" button and select your JSON or CSV file.



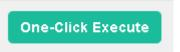
2. Select Test Types:

• Enable or disable the test types you do not need (Functional, Performance, Security).



3. Execute Tests:

• Click the "One-Click Execute" button to start the process.



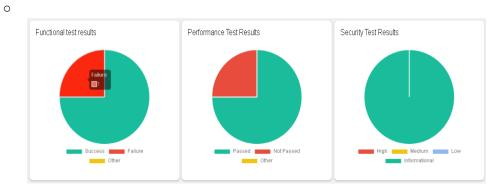
4. Send Email

• Enter your email address as needed.

Ready to Execute Start	
Report Receiving Email	
Notification	
Estimated time: 1-3 minutes. Please do not close or refresh the page.	
Cancel Confirm	

5. View Or Receive Reports:

• After execution, the reports will be generated and sent to your registered email.



URL	Total Reque	Total Requests		5	iuccess Rate	Average T	Average Time	
'api/login	2		1		0.00%	1063 ms	1063 ms	
/api/users/2	1		0		00.00%	1347 ms	1347 ms	
/api/login	2		1		0.00%	1063 ms	1063 ms	
/api/users?page=2	1		0 *		00.00%	816 ms	816 ms	
	SampleCount	le Thread) errorCount	errorPct	avgTime(ms		received(KB/s)	sent(KB/s)	
ransaction	-		errorPct	avgTime(ms)	throughput	received(KB/s)	View R sent(KB/s)	
transaction /api/login	SampleCount						sent(KB/s)	
Performance Test Ro transaction /api/login /api/users?page=2 /api/users/2	SampleCount 2	errorCount	50.00	1178.00	1.40	1.71	sent(KB/s) 0.32	
transaction /api/login /api/users?page=2	SampleCount 2 1	errorCount 1 0	50.00 0.00	1178.00 926.00	1.40	1.71 2.03	sent(KB/s) 0.32 0.18	
transaction /api/login /api/users?page=2	SampleCount 2 1 1	errorCount 1 0	50.00 0.00	1178.00 926.00	1.40	1.71 2.03	sent(KB/s) 0.32 0.18	
transaction /api/login /api/users?page=2 /api/users/2	SampleCount 2 1 1	errorCount 1 0	50.00 0.00	1178.00 926.00 1508.00	1.40	1.71 2.03	sent(KB/s) 0.32 0.18 0.19	

4. Troubleshooting

Common Issues

- **Issue:** File upload fails.
 - **Solution:** Ensure the file format is correct (JSON or CSV) and that it meets size limitations.
- Issue: Execution Timeout
 - **Solution:** Reduce the number of interfaces or temporarily disable a specific test type.
- **Issue:** Reports not received.
 - **Solution:** Check your spam folder or verify your email address in the account settings.

5. FAQs

- Q: What file formats are supported?
 - A: We support JSON and CSV file formats.
- Q: How long does it take to receive the reports?
 - A: Reports are typically sent within a few minutes after test execution.
- Q: Do you have plans for new features?
 - A: Yes, we are actively developing new features. Stay tuned!.
- Q: Your features are very poor, always giving errors, and they can't meet my needs.
 - A: Thank you for your feedback; we sincerely apologize for the inconvenience this has caused you. We take every user's opinion and feedback very seriously. Please send your specific comments and suggestions to us via email, detailing your thoughts and requirements. We ask for a little time, and we will do our utmost to develop features that meet your needs..
- Q: What is your goal?
 - A: Our goal is to achieve full automation of the API process to minimize your manual testing time and enhance your work efficiency.

6. Support

For further assistance, please contact our support team:

- Email: cloudtestify.jp@gmail.com
- Twitter: @cloudtestify

7. Conclusion

Thank you for using our Cloud API Automation Testing Platform! We hope you find it useful for your testing needs. For any feedback or suggestions, feel free to reach out to our support team.